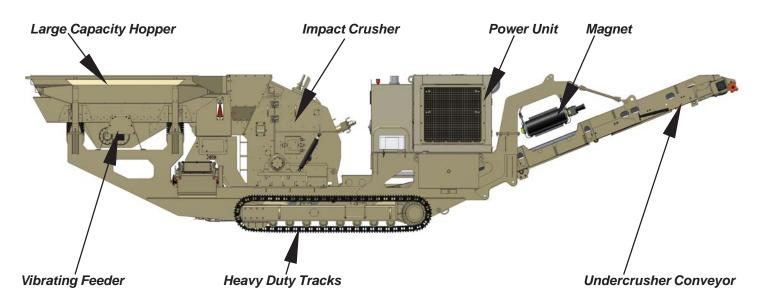
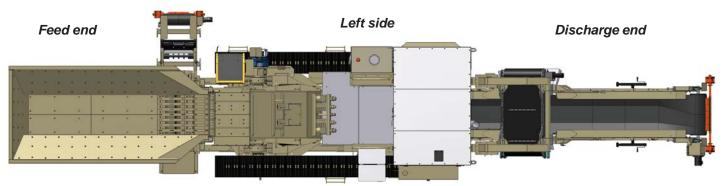


# TRACK MOUNTED HORIZONTAL SHAFT IMPACTOR Model FT4240OC Spec Sheet







### VIBRATING GRIZZLY FEEDER

- 40" X 14' Vibrating Pan Feeder
- 4' Grizzly Finger 1" spacing

## • HSI CRUSHER

- 4240 Horizontal Impactor
- Hydraulic driven variable speed
- MPR rotor

## • UNDERCRUSHER CONVEYOR

- 36" x 40' Under crusher conveyor
- Impact bed
- 440 PIW single ply belt

## • CHASSIS

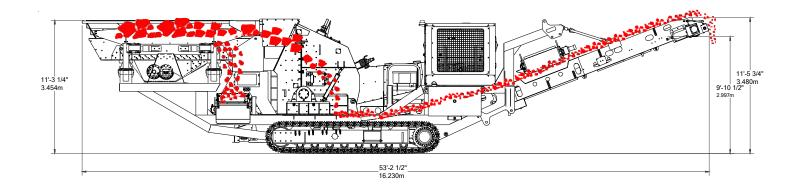
- Sculpted frame design with manufactured tubing
- 20" 508mm tracks with dual drive
- Track width 9'6-1/2"/2.908m
- Balanced for zero cribbing
- Dust suppression
- 200 gal/757 L Oil Reservoir

#### POWER UNIT

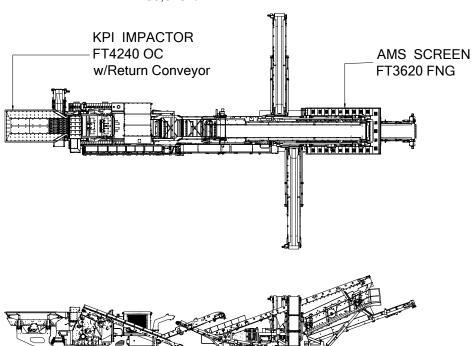
- Cat C13 385hp/287 kw Tier IV i
- Cat C11 385hp/287 kw Tier III (International)
- 150gal/568L fuel tank
- Fuel Consumption 8-10 gal

### OPTIONS

- 24" x 11' Side delivery conveyor
- Permanent magnet
- Return Conveyor
- Electrical/Hydraulic Control Valve (CE Certification)



CRUSHER     Max Feed Size	Plant Capacity up to450 STPH/408 MTPH
PHYSICAL/OPERATING CHARACTERISTICS     Overall Length	Travel Width
OPERATING SLOPE     Side to Side	Front to Back3% grade
PERFORMANCE WHEN MOVING     Travel Speed	Gradability



NOTE: Specifications are subject to change without notice.

Because KPI-JCI may use in its catalong & literature, field photographs of its products which may have been modified by the owners, products furnished by KPI-JCI may unot necessarily be as illustrated therein. Also continuous design progress makes it necessary that specifications be subject to change without notice. All sales of the products of KPI-JCI are subject to the provisions of its standard warranty. KPI-JCI does not warrant or represent that its products meet any federal, state, or local statutes, codes, ordinances, rules, standards or other regulations, including OSHA and MSHA, covering safety, pollution, electrical wiring, etc. Compliance with these statutes and regulations is the responsibility of the user and will be dependent upon the area and the use to which the product is put by the user. In some photographs, guards may have been removed for illustrative purposes only. This equipment has bould not be operated without all guards attached in their normal position. Placement of guards and other safety equipment is often dependent upon the area and how the product is used. A safety study should be made by the user of the application, and, if required additional additional dependent upon the area and how the product is used. A safety study should be made by the user of the application, and, if required additional dependent upon the area and how the product is used. A safety study should be made by the user of the application, and, if required additional dependent upon the area and how the product is used. A safety study should be made by the user of the application, and, if required additional dependent upon the area and how the product is used. A safety study should be made by the user of the application, and, if required additional dependent upon the area and how the product is used. A safety study should be made by the user of the application and the safety of the guards, warning signs and other safety devices should be installed by the user, wherever appropriate before operating the products.



Email: mail@kpijci.com www.kpijci.com Mdl FT42400C 10/11 rev 1