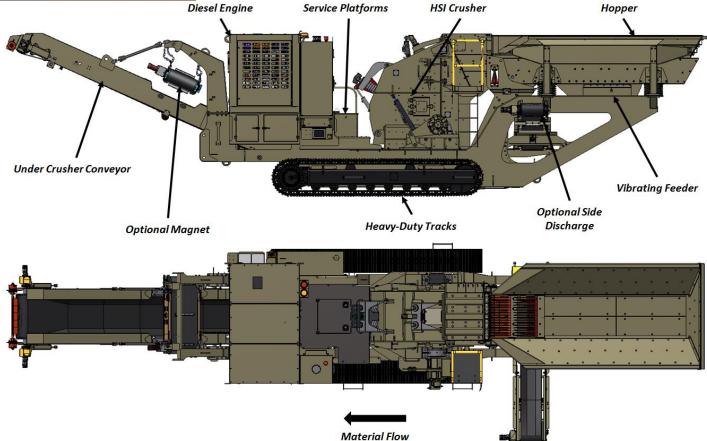


GT440 TRACK-MOUNTED CRUSHING PLANT OPEN CIRCUIT



VIBRATING GRIZZLY FEEDER

- 40" (1016mm) x 14' (4.3m) Vibrating Pan Feeder
- Hopper with fixed walls
- 43" step deck grizzly bars 1" nominal spacing
- Bypass chute with flop gate and AR liner

IMPACT CRUSHER – ANDREAS HSI

- HSI height- 36" (914mm) HSI width- 40" (1270mm)
- Self-aligning spherical roller bearing
- 3-bar MPR rotor
- Multiple blow bar chemistries available to fit application
- Hydraulic adjust aprons
- Hydraulically actuated rear access

UNDERCRUSHER CONVEYOR

- 36" (900mm) fixed height with full spill boards
- Impact bed, 360 PIW, endless belting
- Easily removed for maintenance

CHASSIS

- Sculpted frame design
- 19.7" (500mm) tracks with dual drive
- Balanced for zero cribbing
- Dust suppression with manifold

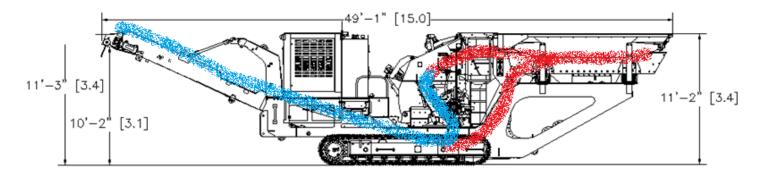
POWER UNIT

- Cummins QSL9 380hp / 258kw Tier 4 Final
- 140gal / 530L fuel tank
- 135gal / 511L oil reservoir

OPTIONS

- 18" (450mm) side delivery conveyor, hyd. travel fold
- Permanent cross belt magnet
- 30" (762mm) grizzly pre-screener with ½" spacing
- Grizzly bars with 2 ½" spacing vs. grizzly fingers
- Bolt-on grizzly plate
- Lighting package mounted on engine housing

- CAT C9 375hp Tier 3 vs. std. (International only)
- Recirculating conveyor, drive, plumbing, rock box hopper (used with off plant screen only)
- Conversions / modifications to closed circuit
- 4-bar rotor with 4 reversible blow bars vs. 3 bar
- Wireless handheld remote control and receiver



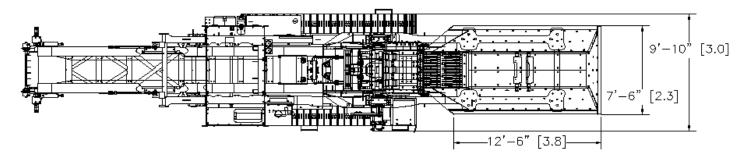
GT440OC HSI PLANT

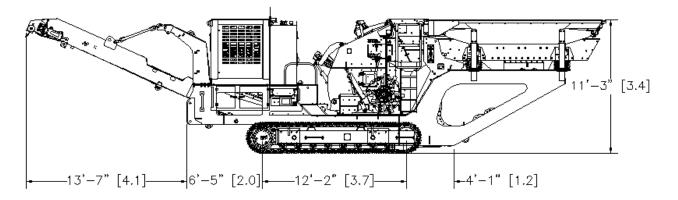
L/OPERATING CHARACTERISTICS

gth	49' 1" / 15m
Travel Length	49' 1" / 15m
Operating Height	11' 5" / 3.5m
Travel Height	11' 5" / 3.5m
Ground Clearance	8" / 0.2m

Operating Width	10' 4" / 3.1m
Travel Width	9' 10" / 3.0m
Feed Height	11' 3" / 3.4m
Recirculating Feed (optional)	
Discharge Height	11' 3" / 3.4m
Side Discharge (optional)	6' 1" / 1.8m

Unit Weight (est.) w/o options.... 82,700lb./ 37,512 kg





Note: Specifications are subject to change without notice.

Because KPI-ICI and Astec Mobile Screens may use in its catalog and literature, field photographs of its products which may have been modified by the owners, products furnished by KPI-ICI and Astec Mobile Screens may not necessarily be as illustrated therein. Also continuous design progress makes it necessary that specifications be subject to change without notice. All sales of the products of KPI-ICI and Astec Mobile Screens are subject to the provisions of its standard warranty, KPI-ICI and Astec Mobile Screens does not warrant or represent that its products meet any federal, state, or local statutes, codes, ordinances, rules, standards or other regulations, including OSHA and MSHA, covering safety, pollution, electrical wiring, etc. Compliance with these statutes and regulations is the responsibility of the user and will be dependent upon the area and the use to which the product is put by the user. In some photographs, guards may have been removed for illustrative purposes only. This equipment should not be operated without all guards attached in their normal position. Placement of guards and other safety equipment is often dependent upon the area and how the product is used. A safety study should be made by the user of the application, and, if required additional guards, warning signs and

